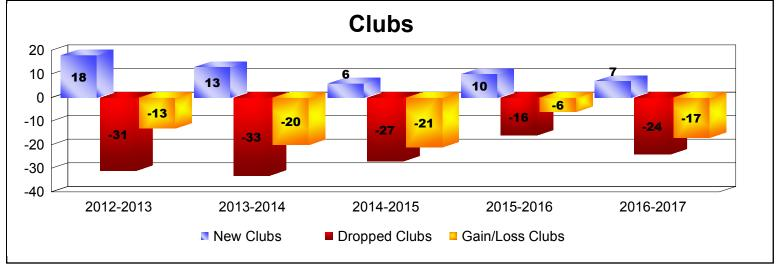
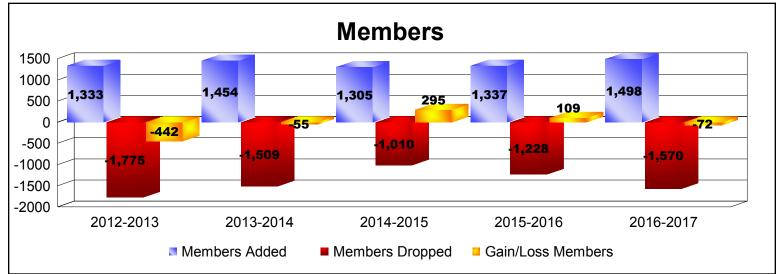
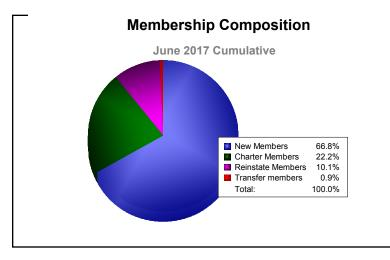
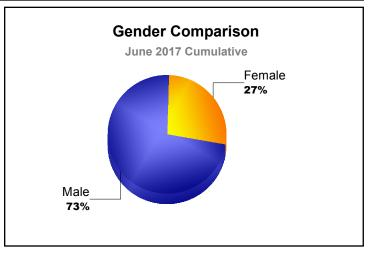
District 324A6 As of June 2017 Cumulative

Year	New Clubs	Dropped Clubs	Gain/ Loss Clubs	New Members	Charter Members	Reinstate Members	Transfer Members	Total Member Added	Total Members Dropped	Gain/ Loss Members
2012-2013	18	-31	-13	699	383	221	30	1333	-1775	-442
2013-2014	13	-33	-20	767	527	125	35	1454	-1509	-55
2014-2015	6	-27	-21	1041	169	70	25	1305	-1010	295
2015-2016	10	-16	-6	852	328	124	33	1337	-1228	109
2016-2017	7	-24	-17	1001	333	151	13	1498	-1570	-72
Average	11	-26	-15	872	348	138	27	1385	-1418	-33









MBR0065 Page 1 of 1 7/21/2017 12:50:51PM